

富士見市

How to dispose of household garbage and recyclable garbage (Special issue)

Keep the place to dispose garbage and recyclable garbage safe and clean.

The place to dispose garbage is kept clean by the cooperation of the users. Be sure to dispose garbage at the appointed place.

Garbage must be sorted according to category.

If the garbage is not stored properly, it is not collected.

If the garbage is not collected, managing persons of the garbage pick-up place will be in trouble.

Be sure to sort garbage accordingly and dispose it again later.

Illegal dumping is a crime.

It is banned to dispose garbage at random by Waste Management and Public Cleaning Act.

If you find disposing garbage at random, call the police or city hall. Do not talk to such person directly.

Keep the date and time to dispose garbage.

Dispose of garbage in each region on the appointed date until 8:30 in the morning. Garbage is collected only once on the appointed day.

Protect the property.

Resources disposed at the garbage pick-up place (papers, cloths, bottles, cans, plastic bottles, plastics) are properties of the city (citizens).

It is a crime to steal materials from the garbage pick-up place. If you find a theft, call the police or city hall. Do not talk to the thief directly.

If you don't know how to sort garbage:

Refer to this paper. If you still don't understand, consult Environment Division, City Hall



Resources

Collecting once a week

Newspaper and advertising catalog

Milk cartons

and

others

Old

cloths

How to trash



Tie back

Corrugated board

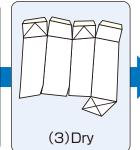


Paper pack



Wrapping paper





How to trash



Tie back

How to trash

Pamphlet, copy paper, wrapping paper, paper bag, packing box, envelope

- Do not waste garbage in paper bags because it cannot be seen.
- Put paper cartons to milk cartons and others, not as combustible garbage.
 (Put small papers in envelopes or pinch between magazines not to fly apart)

*Discharge name cards and postcards which will identify individual name as burnable garbage



Present box, box for sweets, tissue box



Calendar (clasps are unburnable garbage)

*Garbage which cannot be collected as paper cartons

Soap, papers with flavor such as incense sticks, photos, thermal paper, box of cleaning substance, used disposable diaper, tissues, and dirty paper of dishes that cannot wash out with water should waste to combustible garbage.









How to trash

 Wash cloths before disposing so it can be ready to use.

Do not waste those garbage in rainy and snowy days.



Blanket



Sheets, towel



Fold and tie back

Following wastes cannot be resources

(1) Worn-out and moist clothes

→ Combustible garbage

(2) Cushion, pillow, bathroom rug, toilet seat cover, dust cloth, blanket for pets → Combustible garbage

(3) Kimono, down jacket, short coat worn over a kimono

→Combustible garbage

(4) Uniform for school or company, working cloth

→ Combustible garbage

(5) Japanese-style bedding, carpet, mattress, electric carpet, electric blanket ⇒ Bulk garbage

(6) Vinyl rain cape, leisure sheet

→ Cut in piece and waste as resources plastic

Harmful wastes



Pamphlets, publication





Magazines, catalogs








*Finish up



Lighter







Textbooks, notebooks

Thermometer (Put in a transparent bag)

Drv cell (Return button battery and charging type battery to the purchased store)





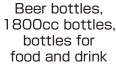
Trash

Thrash

Put into a container for harmful wastes

Bottles, sprays, electric bulbs



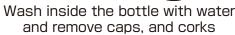


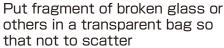


Bottles for cosmetic product










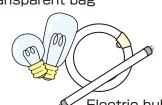




Spray cans

When it is fully used, punching hole is not necessary.

Put in a paper case and put it aside of a case for bottles. If there is no paper case or it is broken, put it in a transparent bag



Electric bulb. fluorescent bulb

Mashir



Put in a container for bottles

Trash

*The containers may be collected and will be replaced by other containers.

Cans



canning



18-liter square can

Cans for beverage

















*Contact Environment Division for collecting or distributing containers of cans, bottles, harmful wastes, unburnable garbage, PET bottles, plastics for resources

Unburnable garbage

Collect once a week



Wastes including metals (excluding cans)











*Wrap blades with paper on the can

*Put razor blades and needles in a can





Put in a container for unburnable garbage

How to trash

18-littre can Cans larger than 24 x 24 x 35cm are wasted as bulk garbage

Put broken glass or others in a transparent bag so that it does not scatter

cooking oil

Glasses, drinking cups, mirrors



Put broken glass or others in a transparent bag so that it does not scatter







Cut a cord from the body and bind it



Tire chain

Cut rubber chain in four pieces Waste metal chains without cutting

Chopping board

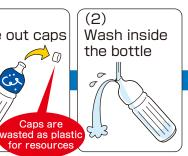
made of plastic

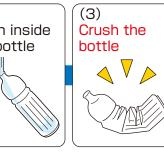
Resources

Collect once a week



(1)









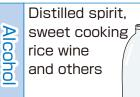
Put in a net bag for PET bottles

How to trash













Plastic for resources

bags,

cellophane

Collected once a week

plastic

cups, packs

Others

Tops of PET bottles, empty bottles. and plastic bottles made of plastic

Dirty tops or tops combined with other materials are not for plastic for resources

Bottles made of plastic for food product and daily needs

Bottles for sauce. sauce for noodle. dressing. and lactic drink



Wash inside the bottle

Containers for detergent, shampoo. rinse, hand cream and eve-drops



Net bags

Plastic net for foods





Nets to wrap apples or peaches

Plastic cups and packs for foods and daily needs



Packages for eggs and iellies



Containers for cup noodles, puddings, instant foods Containers for lunch sold at convenience stores



Bottles

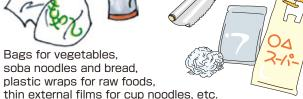
Cases and packages for daily needs. medicines, cosmetic products

Bags and wraps made of plastic for foods and daily needs



Wash it thoroughly, dry and put in the green net for plastic resources.





How to trash

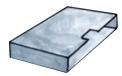


If wastes are put in a plastic shopping bag, take them out and then put in a net bag



Trays

Plastic toys and buckets





Video tape cases Cassette tape cases

Polvethylene bucket

Wash bowl

Bags for vegetables,

soba noodles and bread.

plastic wraps for raw foods,

Plastic tovs



(cut into 50cm)

Pump for a bottle

Plastic trays for foods



Those wastes are collected at super market and stores

How to waste plastic resources

(1) Do not waste plastics when anything is contained inside a bottle, etc. (2) Wash and drain

Tooth

brush

(3) If it is dirty, waste as combustible garbage (4) Foam polystyrene for buffer materials and packaging are wasted as combustible garbage

Combustible garbage

collected twice a week



Seashell Rubbers.

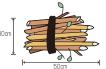
leather goods

Cushions, stuffed tov

Woods Thickness should be up to 5cm 2 or 3 blocks at a time Lengths should be up to 50cm



Branch, twigs



Thickness up to 5cm





Cold compresses

Expanded polystyrene

アイスノン





Plastic shopping bag



*Follow the time and date of collecting wastes to avoid damage of animals





Corrugated



diaper (filthy matter)



Empty case for cleansers, and others

Size up to

50x50cm



*Some materials are unburnable. Wastes larger than 50cm are bulk garbage

Wastes larger

than a 18-liter

bulk garbage

square can is a

Large-size garbage

(Pre-registration necessary)

Large-size garbage reception center, Fujimi-shi

Navigation dial: 0570-001-530 (Reception time: 8:30 a.m. to 5:00 p.m. on weekdays)

Furniture, electric appliance

Garbage size more than 24 cm x 24 cm x 35 cm is large-size garbage.



Video deck









Carpet

Wardrobe case





tank

Polyethylene

Gas range.





Taking garbage by yourself

Reception time

Weekdays: 9:00 to 11:30 a.m. and 1:00 to 4:00 p.m.

Saturday: 9:00 to 11:30 a.m.

* Call the Large-size garbage reception center, Fujimi-shi on the same day, when taking garbage on weekdays. When taking garbage on Saturday, call the center from Monday to Friday beforehand (first twenty arrivals). After you call the center, take the garbage to the environmental center Fujimi-shi, or Nijza.

Collecting large-size garbage on each house

Collecting day: Weekdays excluding Christmas and holiday and season

- (1) Call the Large-size garbage reception center, Fujimi-shi beforehand. (Collecting date, fee and place to put garbage will be noticed.)
- (2) Purchase a large-size garbage disposing ticket at a city hole, branch office or a dealer with the fee reported on the phone.
- (3) Attach the purchased large-size garbage disposing ticket (a seal) on each garbage and take it at the appointed place until 8:30 a.m. It will be collected on the appointed day. (Your attendance is not needed.)

For a dealer of the ticket, refer to home page of Fujimi-shi or contact Large-size garbage reception center.

Trashes difficult to dispose (Trashes which cannot handle at the city)



- Tires, pianos, fire-resistant safe, bowling ball
- Concrete, block, clod, sand, stones, tiles.
- Fire extinguisher, propane gas cylinder, bathtub
- Engine oil, liquid wax, edible oil
- Part of the car, part of the bike, batteries
- Drug medicine, agricultural chemicals, dangerous drug, injection needle, medical devices and others
- Automatic vending machine, electrical products for industrial use
- •Wreckage due to reconstruction of buildings and demolishing
- Industrial waste
- Bike
- Cellular phone
- Bulk garbage and plastic garbage from business activities

Consult with a store where you bought it or a waste disposer



Katavama Shoii Co., Ltd. Katsuse 279, Fuiimi-shi 049-261-0631

Kyowa Seiso Unyu Co., Ltd. Tsuruma 2008-14, Fujimi-shi 049-253-5030

Ohmura Shoii Co., Ltd. 2-18-20, Shimomuneoka, Shiki-shi 048-472-0328

Kinoshita Friend Co., Ltd. Sakanoshita 1142, Tokorozawa-shi 04-2946-011



Bikes are recycled at bike stores indicated with following logo mark. For details, refer to as follows.

Japan automobile recycling promotion center **TEL 050-3000-0727** (9:30~17:00)



Cellular phones are collected at stores with a logo mark as shown. ENALUSTER Let's recycle them.

Following consumer electronics are unable to dispose at a disposal center of the city

O TV, washing machine, clothes dryer, refrigerator, freezer, air conditioner O (April 1, 2001)

How

- Ask the shop where you bought it or when you buy new one to take it
- Ask a waste disposer (refer to above) to take it over.
- Bring it to designated collection. place as shown in the right

*In this case, you don't need transportation fee

Recycle fee and transportation fee is necessary to dispose.

(Recycle fee + collection and transportation fee = charge)

Rough standard of recycle fee differs according to manufacturer

Air conditioner, outside machine:¥972

Refrigerator, freezer:¥4644 or more (170 litter or less:¥3672 or more)

Washing machine, clothes dryer:¥2484 or more

Call for confirmation beforehand.

Designated collection pl

Kinoshita Friend Co., Ltd.

Sakanoshita 1142, Tokorozawa-shi 04-2944-3737

Kinoshita Friend Co., Ltd., Kawagoe office

Matsugo 886-9, Kawagoe-shi 049-272-7750

Kawagoe Center, Nippon Express

Minami Ohtsuka 6-37-3. Kawagoe-shi 049-249-0201

O-Computer, display monitor, notebook computer O

dispose

(1) Ask a manufacture of the PC to collect (if manufacturer is not known or does not exist, consult to PC3R Promotion Association)

(2) Pay recycling charge according to the indication of the manufacturer

(3) Attach a slip sent from a manufacturer and send the PC to the manufacturer with JAPAN POST.



*Recycling charge is not needed for PC attached with the PC recycle mark as shown in the left

(Oct. 1, 2002)

Customer service regarding recycling computers

PC3R Promotion Association TEL 03-5282-7685

> Open: Monday to Friday 9:00~12:00/13:00~17:00 http://www.pc3r.jp/

Table of collection date

(Trashes are collected also on holidays. Collecting schedule on New Year holiday season is noticed on a publication.)

	Community	Types of garbage	Papers and cloths, bottles, cans, PET bottles, non-flammable and harmful garbage	Combustible garbage	Resources plastic
	Enokicho		Saturday	Monday · Thursday	Thursday
	Ohaza Katsuse	1 to 300 (East side of Fujimi Kawagoe by-pass	Friday	Wednesday · Saturday	Wednesday
		4 91 to 510s	Monday	Tuesday • Friday	Friday
		up to 3500s excluding above	Monday	Wednesday · Saturday	Wednesday
+	Ohaza Tsuruma	900s to 1300s	Monday	Tuesday • Friday	Friday
あ		1800s to 3600s (East side of Tobu Tojo line)	Thursday	Tuesday • Friday	Friday
		2000s to 3600s (West side of Tobu Tojo line)	Wednesday	Monday · Thursday	Thursday
	Ohaza Mizuko	100s to 7000s (East side of Tobu Tojo line excluding below)	Friday	Monday · Thursday	Thursday
		Part of 2900s*	Friday	Wednesday · Saturday	Wednesday
		Part of 4400s (West side of Tobu Tojo line)	Tuesday	Wednesday · Saturday	Wednesday
か	1 to 2 chome, Kaizuka		Saturday	Monday · Thursday	Thursday
	1 to 3 chome, Kamisawa		Wednesday	Tuesday • Friday	Friday
さ	1 to 2 chome, Suwa		Thursday	Tuesday • Friday	Friday
	Sekizawa	1 chome	Thursday	Tuesday • Friday	Friday
		2 to 3 chome	Tuesday	Monday · Thursday	Thursday

Bring garbage by 8:30 at a designated place

- •Collection time of the garbage changes according to the weather and transportation condition.
- •Users should take responsibility of garbage collection point so that to keep clean and not to mess up.
- General waste from business activities should not be wasted to the garbage collection point for general household garbage. Ask for collection to the business operator which the city authorized or bring them directly to the environment center (disposing facility) by yourself. However, bulk garbage, plastic garbage, and industrial waste are excluded.

Contact to Environment Division

TEL 049-251-2711 (extension) 246~248

Weekday 8:30 to 17:15

Environment Division, Fujimi-shi

	Community	Types of garbage	Papers and cloths, bottles, cans, PET bottles, non-flammable and harmful garbage	Combustible garbage	Resources plastic
た	Tsuruse Nishi	2-1	Wednesday	Tuesday • Friday	Friday
		2 chome (excluding 1)	Wednesday	Monday · Thursday	Thursday
		3 chome	Wednesday	Tuesday • Friday	Friday
	Tsuruse Higashi 1 to 2 chome		Thursday	Tuesday · Friday	Friday
	Tsuruma	1 to 3 chome (excluding 3-33)	Thursday	Tuesday • Friday	Friday
		3-33	Friday	Monday · Thursday	Thursday
な	All area of Nambata (including Higashi Ohkubo)		Friday	Wednesday · Saturday	Wednesday
	Nishi Mizuhodai	1 to 3 chome (excluding 1 chome 5 to 17s)	Tuesday	Wednesday · Saturday	Wednesday
		1 chome 5 to 17s	Tuesday	Monday • Thursday	Thursday
	Hanesawa	1 chome	Monday	Tuesday • Friday	Friday
		2 to 3 chome	Thursday	Tuesday • Friday	Friday
	Harigaya 1 to 2 chome, Ohaza Harigaya		Tuesday	Wednesday · Saturday	Wednesday
	Higashi Mizuhodai	1 to 2 chome	Friday	Monday · Thursday	Thursday
は		3 chome (excluding 2 to 5s)	Friday	Monday · Thursday	Thursday
		3 chome 2 to 5s	Thursday	Tuesday • Friday	Friday
		4 chome (excluding 14 to 19s)	Friday	Monday · Thursday	Thursday
		4 chome 14 to 19s	Thursday	Tuesday · Friday	Friday
	Fujimino Higashi, Fujimino Nishi		Monday	Wednesday · Saturday	Wednesday
ま	1 to 2 chome, Mizutani		Friday	Monday • Thursday	Thursday
ょ	1 to 3 chome, Mizutani Higashi		Saturday	Monday · Thursday	Thursday
ゃ	1 to 2 chome, Yamamuro		Monday	Tuesday · Friday	Friday
わ	1 to 3 chome, Watado			Tuesday • Friday	Friday

Trashes are collected also on holidays but not on Sundays

^{*}For AIM Fujimino community, contact to management center

^{*}For Kitabukuro 2940, Mizuko Aza, Ohaza (Shiki, Fujimi New River Town) contact to Environment Division